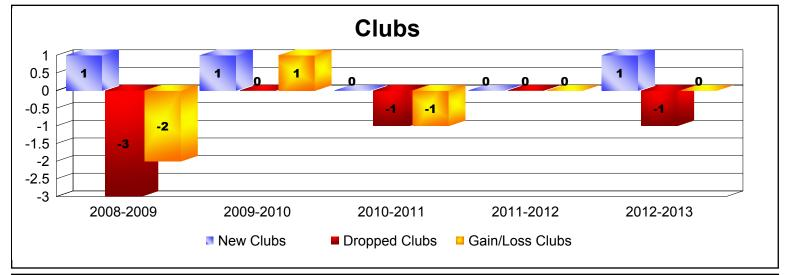
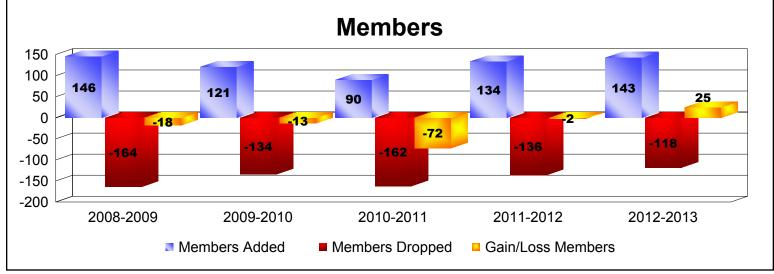
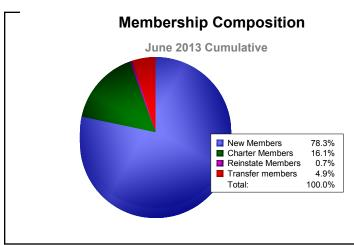
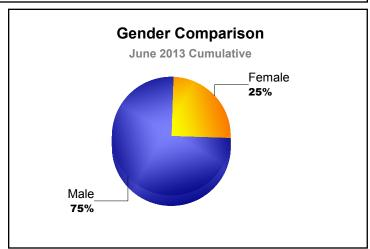
District 9 SE As of June 2013 Cumulative

Year	New Clubs	Dropped Clubs	Gain/ Loss Clubs	New Members	Charter Members	Reinstate Members	Transfer Members	Total Member Added	Total Members Dropped	Gain/ Loss Members
2008-2009	1	-3	-2	95	30	5	16	146	-164	-18
2009-2010	1	0	1	78	30	8	5	121	-134	-13
2010-2011	0	-1	-1	81	0	3	6	90	-162	-72
2011-2012	0	0	0	111	0	10	13	134	-136	-2
2012-2013	1	-1	0	112	23	1	7	143	-118	25
Average	1	-1	0	95	17	5	9	127	-143	-16









MBR0065 Page 1 of 1 9/12/2013 11:21:27AM